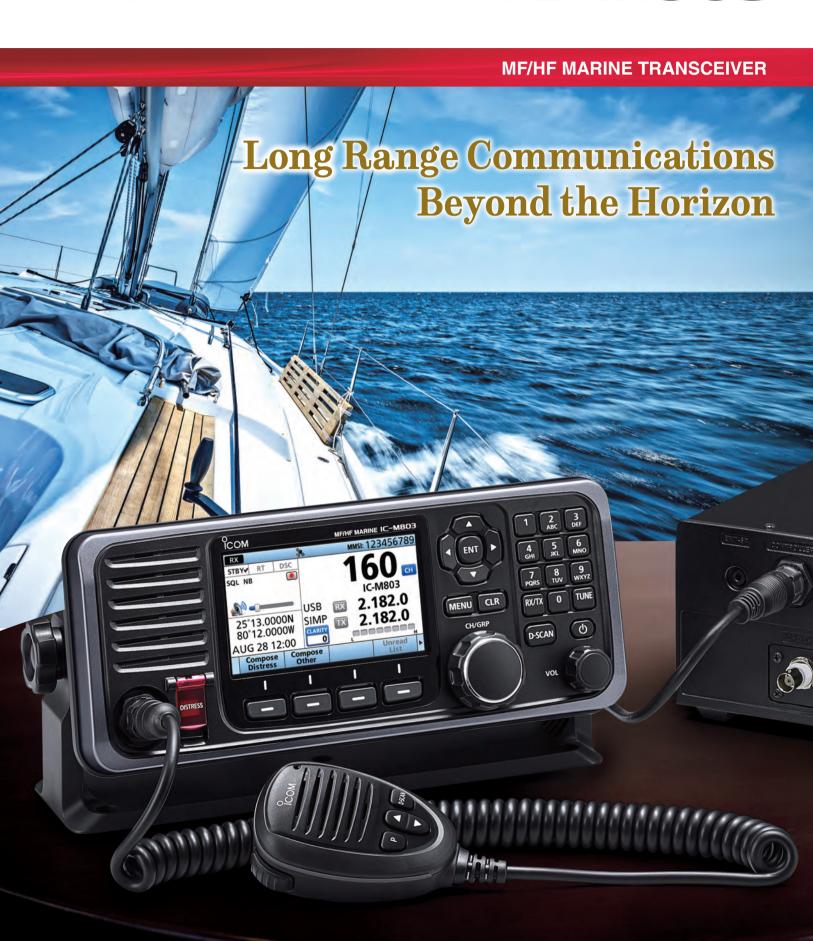


IC-M803



Class E DSC MF/HF SSB Radio with

Distress Button for Emergency

If in an emergency situation, press the large independent Distress button to send an automated digital Distress signal. The digital distress signal with GPS coordinates calls for help from other ships or coast stations.



Distress button with a spring-loaded cover

Built-in DSC Watch-Keeping Receiver with the Multiple Task Mode

The dedicated DSC watch-keeping receiver continuously scans the six distress channels in rotation. A total of 100 MMSI numbers (75 Individual and 25 Group) for DSC calls can be stored with a 10-character ID name. When you receive a DSC call, while you are in process with another DSC call, the IC-M803 can hold both DSC procedures to switch between the DSC calls with the Multiple Task Mode function.





STBY RT DSC (1)

Example of received Distress screen

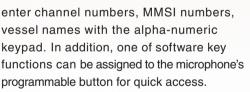
25"13.0000N

DSC Scan

DSC Scan screen

Intuitive User Interface

A combination of the large main dial and software keys at the bottom of the display, provides simple operation and easy access to often used functions. You can smoothly



4.3 inch Wide Viewing Angle Color TFT Display

The 4.3 inch color TFT display provides an almost 180 degree very wide viewing angle and displays high resolution characters and function icons. You can clearly see the display information from various viewing angles. So the radio can be installed without choosing the installation place. The night mode display ensures good readability in low light conditions.





Night mode screen

Menu screen

Integrated GPS Receiver

The GPS receiver which includes GPS, GLONASS and SBAS function, is integrated into the IC-M803. Your position data,

course, speed and UTC data can be received with a simple connection to the supplied GPS antenna. The position data can be output from the NMEA 0183 port for use with other devices.



GPS Information screen



Color TFT Display

Two Minutes Instant Replay Memory

The Instant Replay function automatically saves the received audio. You can replay the received audio, and not miss any incoming calls.

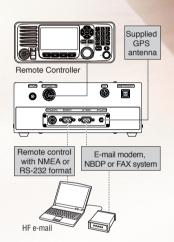
Advanced RF Direct Sampling System

The latest digital signal processing system is employed to the IC-M803. The system totally improves receiver sensitivity, and audio clarity over conventional radio systems.

Ready for HF E-mail Operation

The IC-M803 can be set to memorize your HF e-mail access frequency, mode and bandwidth setting into the e-mail channels. Up to 160 e-mail frequency channels, and connection terminals for a PC and e-mail modem are available.

*Please consult with an HF e-mail provider for details.



And More

- 150 W (PEP) of powerful RF output
- Optional AT-140 automatic antenna tuner
- IPX7 waterproof remote controller
- 0.5-29.999 MHz continuous receiver coverage
- NMEA 0183 Version 4.10 data input/output (4800–38400 bps)

MF/HF MARINE TRANSCEIVER

IC-M803



SPECIFICATIONS

		GENERAL		
	Receive	500 kHz-29.9999 I	MHz (Continuous)	
_	Transmit	1.6-2.9999, 4.0-4.		
Frequency coverage		8.0–8.9999, 12.0–13.9999, 16.0–17.9999,		
		18.0-19.9999, 22.0-22.9999, 25.0-27.5000 MHz		
	DSC	2.1875, 4.2075, 6.312	20, 8.4145, 12.5770, 16.8045 MH	
Mode	TX/RX	J3E (USB, LSB), J2B (AFSK), F1B (FSK),		
	17/07	(CW), H3E* (AM)	(* H3E receive only)	
	DSC	J2B		
Antenna impedance		50 Ω (unbalanced)		
Usable temperature range		-20°C to +55°C, -4°F to +131°F		
Frequency	TX/RX	±10 Hz (below 29.999 MHz)		
stability	DSC	±10 Hz		
Power supply	requirement	13.6 V DC ±15% (I	Negative ground)	
Current drain	T	Less than 3.0 A (Maximum audio output)		
(at 13.6 V DC		30 A (Maximum output power)		
Dimensions	,			
(Projections	Main unit	240 × 94 × 238 mm, 9.4 × 3.7 × 9.4 in (W × H × D)		
not included)	Controller	274 × 114 × 86 mm, 10.8 × 4.5 × 3.4 in (W × H × D		
\A/-:l-+	Main unit	4.41 kg, 9.7 lb (approximate)		
Weight	Controller	760 g, 1.7 lb (approximate)		
		TRANSMITTER		
Output powe	r	150, 100, 60, 20 W	/ PEP (selectable)	
Spurious emissions		Less than –62 dB (Peak output power)		
Carrier suppression		More than 40 dB (Peak output power)		
Unwanted sideband suppression		More than 55 dB (Peak output power with		
		1500 Hz AF Input)		
Microphone i	mpedance	600 Ω		
		RECEIVER		
Sensitivity				
		at 20 dB SINAD	at 10 dB S/N	
	0.5-1.5999 MHz	30 dBµV emf	16 dBμV	
J3E, A1A	1.6–1.7999 MHz	13 dBµV emf	–1 dBμV	
	1.8–29.9999 MHz	8 dBμV emf	_6 dBμV	
J2B, F1B	1.6–1.7999 MHz	4 dBµV emf	−10 dBµV	
	1.8–29.9999 MHz	−1 dBµV emf	_15 dBμV	
1105	0.5–1.5999 MHz	44 dBµV emf	30 dBμV	
H3E	1.6–1.7999 MHz	30 dBμV emf 24 dBμV emf	16 dBµV	
	1.8–3.9999 MHz	· ·	10 dBμV	
DSC Sensitivity (J2B)		6 dBµV emf (at 20 dB SINAD) -8 dBµV (at 10dB S/N)		
		$-6 \text{ dB}\mu\text{V}$ (at 10dB 3/N) $-6 \text{ dB}\mu\text{V}$ emf (at 1% BER)		
Spurious	TX/RX	More than 70 dB (0.5–29.9999 MHz)		
		More than 70 dB		
			4.0 W at 10% distortion with a 4 Ω load	
response		4.0 W at 10% dieto	ortion with a 4 O load	
	power	4.0 W at 10% disto	ortion with a 4 Ω load	

Applicable IP Rating

Ingress Protection Standard			
	Remote controller	IPX7 (1 m depth water for 30 minutes)	

Supplied accessories:

- Remote controllerDC power cable
- Remote control cable (5 m, 16.4 ft)
 GPS antenna (5 m, 16.4 ft cable)
- Microphone, HM-214HMicrophone hanger
- Mounting bracket kits
 ACC plugs
- Spare fuse

Class D DSC VHF Radio with Integrated AIS Receiver

VHF MARINE TRANSCEIVER

IC-M605

The IC-M803 is designed to be a companion to our VHF transceiver IC-M605.



The front panel layout, color TFT display and user interface are similar to each other. Take advantages of the shared functionality to complete your communications needs.

OPTIONAL ACCESSORIES

















Icom, Icom Inc. and the Icom Iogo are registered trademarks of Icom Incorporated (Japan) in Japan, the United States, the United Kingdom, Germany, France, Spain, Russia, Australia, New Zealand and/or other countries. All other trademarks are the properties of their respective holders.

Icom Inc.

1-1-32, Kamiminami, Hirano-Ku, Osaka 547-0003, Japan Phone: +81 (06) 6793 5302 Fax: +81 (06) 6793 0013

www.icom.co.jp/world

Count on us!

Icom America Inc. www.icomamerica.com

Icom Canada www.icomcanada.com

Icom Brazil

E-mail: sales@icombrazil.com

Icom (Europe) GmbH www.icomeurope.com

Icom Spain S.L. www.icomspain.com

Icom (UK) Ltd. www.icomuk.co.uk

Icom France s.a.s. www.icom-france.com

Icom (Australia) Pty. Ltd. www.icom.net.au Your local distributor/dealer:

บริษัท ยี.ซีมอนเรดิโอ จำกัด 14/48-49 อาคารโครงการคาสเคต บางนา

14/48-49 อาคารโครงการคาสเคต บางน หมู่ที่15 ตำบลบางแก้ว อำเภอบางพลี จังหวัดสมุทรปราการ 10540

โทร. 02 090 2920-22 , 0816439181 แฟ็กซ์ . 02 090 2922

Email: info@gsimon.com